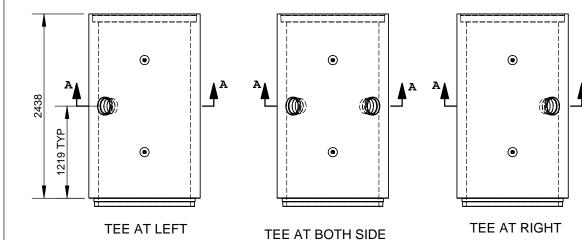


(SIZE) PVC TEE (DIRECTION)

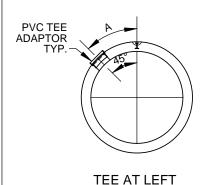


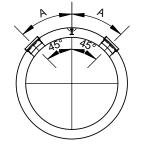
**ISOMETRIC VIEW** 

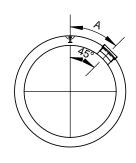


PVC TEE HOLE SIZE
TVC TEE TIOLE SIZE
100 116
125 155
150 172
200 229
250 285
300 337
375 417

# **PLAN VIEW (AS INSTALLED)**







TEE AT RIGHT

PIPE SIZE Α 975 489 1050 523 1200BW 579 1350BW 649 1500 718 1650 788 1800 858 1950 928 2100 997 2250 1067 2400 1137 2550 1207 2700 1277 3000 1416

**SPIGOT END VIEW (AS INSTALLED)** 

TEE AT BOTH SIDES

### PART ID STRUCTURE

## PTxxxxc4w-20td

(xxxx) PIPE SIZE: 0975; 1050; 1200; 1350; 1500 etc. (c) PIPE CLASS: 2 - 50-D; 3 - 65-D; 4 - 100-D; 5 - 140-D (w) FOR 1200 AND 1350: 8 - B-WALL; 9 - C-WALL (t) TEE SIZE CODE: 1 - 100; 2 - 125; 3 - 150; 4 - 200; 5 - 250; 6 - 300; 7 - 375 (d) TEE DIRECTION: L - LEFT; R - RIGHT; B - BOTH

# NOTE: VALUE A IS MEASURED ON OUTSIDE PIPE CIRCUMFERENCE.

ENGINEER STAMP (IF REQUIRED)

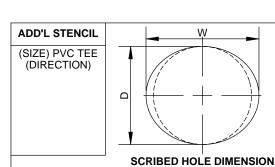
	MENSIONS ARE IN mm NGS ARE NOT TO SCALE				CON CAST PIPE (CCP) STANDARD DRAWING					
ALL VII	EWS ARE AS INSTALLED  BUILT ACCORDING TO CSA A257.2				CSA A257.2			PART PTX	PTXXXXX4-20XX	
VALUE	"A" IS MEASURED ON OUTSIDE PIPE				REINFORCED CONCRETE PIPE					
PVC AI	DAPTORS ARE MORTARED OR EPOXIED				975 - 3000 mm					
					STANDARD PVC TEE					
					(BY CORING)					
0	INITIAL RELEASE  DESCRIPTION		SW	29FEB12	DRAWN BY	CHECKED BY	DATE	FILE .		PAGE
REV.			ENG.	DATE	SW	AEM	29/FEB/12	PipeTeeLarge		1 OF 2

CONCAST RR 3 Guelph, ON N1H 6H9

Fax: (519) 763-1956

1-800-668-7473

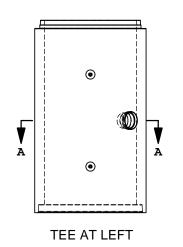
www.concastpipe.com

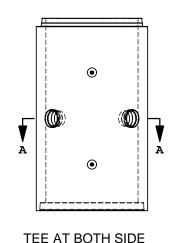


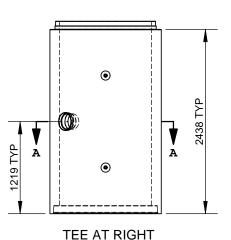
PVC TEE	D	W			
100	116	116			
125	155	155			
150	172	172			
200	229	229			
250	285	287			
300	337	340			
375	417	425 (FOR 975 - 1800) 419 (FOR 1950 - 3000)			



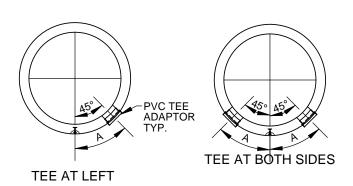
ISOMETRIC VIEW

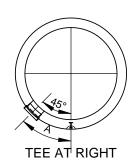






**ELEVATION VIEW (AS POURED)** 





PIPE SIZE	Α
975	489
1050	523
1200BW	579
1350BW	649
1500	718
1650	788
1800	858
1950	928
2100	997
2250	1067
2400	1137
2550	1207
2700	1277
3000	1416

# **PLAN (SPIGOT END) VIEW (AS POURED)**

#### PTxxxxc4w-20td PART ID STRUCTURE

(xxxx) PIPE SIZE: 0975; 1050; 1200; 1350; 1500 (c) PIPE CLASS: 2 - 50-D; 3 - 65-D; 4 - 100-D; 5 - 140-D (w) FOR 1200 AND 1350: 8 - B-WALL; 9 - C-WALL (t) TEE SIZE CODE: 1 - 100; 2 - 125; 3 - 150; 4 - 200; 5 - 250; 6 - 300; 7 - 375 (d) TEE DIRECTION: L - LEFT; R - RIGHT; B - BOTH

## NOTE: VALUE A IS MEASURED ON OUTSIDE PIPE CIRCUMFERENCE.

ALL DIMENSIONS ARE IN mm DRAWINGS ARE NOT TO SCALE TEE LOCATION TOLERANCE ± 50 CON CAST PIPE (CCP) STANDARD DRAWING ALL VIEWS ARE AS POURED PTXXXXX4-20XX CSA A257.2 RCP IS BUILT ACCORDING TO CSA A257.2 VALUE "A" IS MEASURED ON OUTSIDE PIPE CIRCUMFERENCE REINFORCED CONCRETE PIPE PVC ADAPTORS ARE MORTARED OR EPOXIED 975 - 3000 mm STANDARD PVC TEE (BY SCRIBING) PROPOSED STANDARD 0 DD/MON/YY 2 OF 2 **DRWN BY** CHKD BY PipeTeeLarge DESCRIPTION REV.

CONCAST RR 3 Guelph, ON N1H 6H9

Fax: (519) 763-1956

1-800-668-7473

www.concastpipe.com